

# Kiwi Grill Inbuilt Firebox

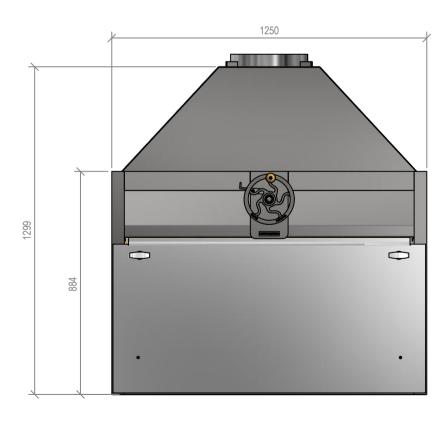
Installation of fire and flue System to comply with ASNZS 2918:2001

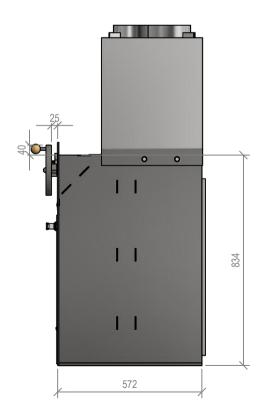
Due to continued product improvement, Warmington Ind LTD reserves the right to change product specification without prior notification.

Read all the instructions carefullly before commencing the installation. Failure to follow these instructions may result in a fire hazard and void the warranty.

For specification see: www.warmington.co.nz

Copyright ©





	Warmington PH: 09 273 9227 FAX: 09 273 9	Warmington Industries Ltd. PH: 09 273 9227 FAX: 09 273 9241 WEB: www.warmington.co.nz
TITLE	TITLE Kiwi Grill Inbuilt Firebox	
DRAWN	DRAWN Emlyn	<b>DATE</b> 25-09-18
<b>SCALE</b> 1/15	1/15	Revision 02

# 1938 - EXTERNAL 100mm DIA VENTS 980 FLOOR PROTECTOR: 75MM AAC 460 OVER COMBUSTIBLE FLOOR. 500 2150 COWL. CONE & SPIDER FLASHING CONE TO COMPLY WITH E2 В В **CLEARANCE TO TIMBER** WARM AIR OUTLET VENT OPTIONAL OR VENTING THROUGH FLASHING SEE INSTALL INSTRUCTIONS. Ø300-Ø400 FLUE SYSTEM -TIMBER FRAMING 2020 - AAC ENCLOSURE EXTERNAL 100mm DIA VENTS

SECTION B-B

## Kiwi Grill Inbuilt Firebox - Combustible Frameout Clearances (eg. Timber Framing)

Installation of fire and flue system to comply with ASNZS 2918:2001

Due to continued product improvement, Warmington Ind LTD reserves the right to change product specification without prior notification.

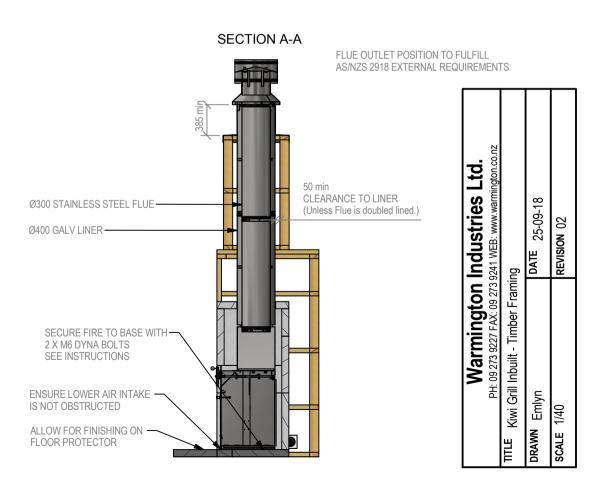
Read all the instructions carefullly before commencing the installtion. Failure to follow these instructions may result in a fire hazard and void the warranty.

For specifications go to: www.warmington.co.nz

Copyright ©

## Notes:

- Combustible frameout requires Autoclaved Aerated Concrete (AAC) enclosure
- Engineering calculations may be required for structural elements



# SECTION B-B 1610 EXTERNAL \*100mm DIA VENTS 1260 WINDOW WIDTH \*2150

# Kiwi Grill Inbuilt Firebox - Block Enclosure

Installation of fire and flue system to comply with ASNZS 2918:2001

Due to continued product improvement, Warmington Ind LTD reserves the right to change product specification without prior notification.

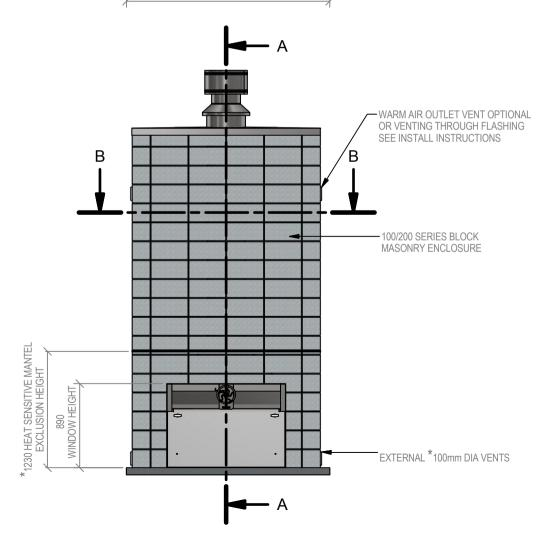
Read all the instructions carefullly before commencing the installtion. Failure to follow these instructions may result in a fire hazard and void the warranty

For specification see: www.warmington.co.nz

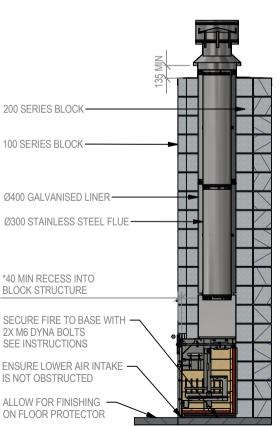
Copyright ©

### Notes:

- Block structure shown here is an example only (using standard series blocks).
- Critical minimum dimensions and details are \*designated
- Engineering calculations may be required for structural elements



## **SECTION A-A**



FLUE OUTLET POSITION TO FULFILL AS/NZS 2918 EXTERNAL REQUIREMENTS

Warmington	Warmington Industries Ltd.
PH: 09 273 9227 FAX: 09 273 \$	PH: 09 273 9227 FAX: 09 273 9241 WEB: www.warmington.co.nz
TITLE Kiwi Grill Inbuilt - Block Enclosure	Φ.
DRAWN Emlyn	<b>DATE</b> 25/09/18
<b>SCALE</b> 1/40	REVISION 02